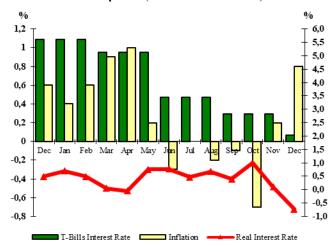
HELLENIC REPUBLIC PUBLIC DEBT BULLETIN

Inflation and Interest Rates of T-Bills for the period (Dec. 2018 – Dec. 2019)



96

December 2019

Note:

The monthly real interest rate is defined as the difference between the 12-month T-Bill interest rate (prevailing at the end of the month) and the inflation rate.

The real interest rate is depicted on the right vertical axis, while the inflation rate and the T-bill interest rate on the left vertical axis.

A. Budgetary Central Government Debt¹

Composition of Budgetary Central Government Debt (amounts in million euro)*							
	30/09/2019	31/12/2019					
Outstanding Budgetary Central Government Debt	353,850.25	356,014.92					
A. Fixed rate ² Floating rate ^{2,3}	93.8% 6.2%	94.6% 5.4%					
B. Tradable Non-Tradable	20.2% 79.8%	19.2% 80.8%					
C. Euro Non-euro zone currencies	98.2% 1.8%	98.9% 1.1%					

Cash Deposits of the H.R ⁴ . (million euro)	20,230.8	22,818.8
Segregated Account (million euro)	38.1	689.6
SDR Holdings Account (million euro)	11.2 (SDR 9.0)	11.2 (SDR 9.1)

- Budgetary Central Government Debt differs from General Government Debt (Maastricht definition) by the amount of intra-sectoral debt holdings and other ESA adjustments.
- Fixed/floating ratio is calculated taking into account: i) interest rate swap transactions, ii) the use of funding instruments by ESM regarding the loans that have been granted to the Hellenic Republic and iii) the incorporation of the risk metrics of EFSF's liability portfolio into the Greek debt portfolio.
- 3. Index-linked bonds are classified as floating rate bonds.
- 4. Included balance of dedicated cash buffer account, 15,697.3 million euro on 30/9/2019 & 31/12/2019.
- * Estimates

PUBLIC DEBT MANAGEMENT AGENCY PUBLIC DEBT DIRECTORATE

CONTACT PERSON: D. TSAKONAS - DIRECTOR GEN.

TEL. +30 210 37 01 801 - +30 210 37 01 835 -+ 210 37 01 833 - FAX: +30 210 37 01 850 Internet address: http://www.pdma.gr, e-mail address: pdma@pdma.gr Reuters: GR/PDMA01 - Bloomberg: PDMA

B. Budgetary Central Government Debt by major categories**

(amounts in million euro)*

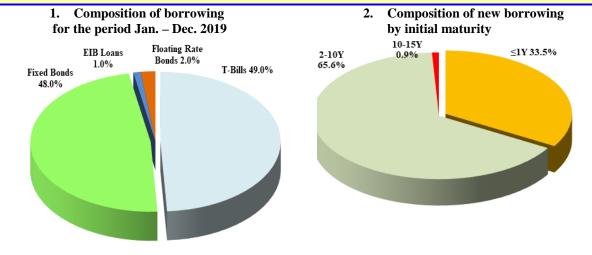
	30/09/2019	31/12/2019
Bonds and short-term notes	71,343.78	68,214.26
Bonds issued domestically	54,402.84	53,886.04
Bonds issued abroad	1,709.68	1,715.37
Short-term notes	15,231.26	12,612.85
Loans	282,506.47	287,800.66
Bank of Greece	1,910.33	1,908.02
Other domestic loans	213.72	211.26
Special purpose and bilateral loans	7,484.38	7,646.19
Financial Support Mechanism loans ¹	251,702.63	249,009.80
Other external loans	123.23	122.28
Repos	21,072.18	28,903.11
Total	353,850.25	356,014.92

*Since 31/12/2010 Public Debt has been categorized between bonds and loans, long-term and short-term, according to European System Accounts (ESA). ** Estimates

Outstanding volume of Greek State Guarantees (millions of euro)					
	30/09/2019*	31/12/2019*			
Outstanding guaranteed debt ¹	10,428.58	9,972.02			
Hellenic Development Bank Guarantees	87.44	73.96			

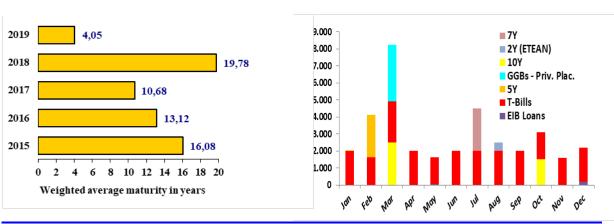
1. See Appendix for further analysis. * Estimates

C. New Borrowing* (Jan. – Dec. 2019)



3. Weighted average maturity of new borrowing

4. Borrowing activity in 2019, by month (amounts in million euro)



^{*} Diagrams 1, 2 and 3, appear T-bill refinancing amounts.

D. Primary and Secondary Market of Greek Government Securities

1. Issuance Calendar of Greek Government securities

Auction Calendar for January & February 2020

 31/12/2019
 26-weeks T-Bill (ACT/360)

 08/01/2020
 13-weeks T-Bill (ACT/360)

 29/01/2020
 26-weeks T-Bill (ACT/360)

 05/02/2020
 13-weeks T-Bill (ACT/360)

2. Auction Results (Oct. – Dec. '19)

Auction	ISIN	Maturity	Auction Amount (€mln)	Offered Amount (€mln)	Amount Issued (€mln)	Price	Yield
T-Bills							
02/10/19	GR0002195619	03/04/20	625	1,526	1,000	99.951%	0.10%
09/10/19	GR0000195017	10/01/20	375	1,018	600	100.005%	-0.02%
30/10/19	GR0002196625	04/05/20	625	1,802	1,000	100.000%	0.00%
06/11/19	GR0000196023	07/02/20	375	1,091	600	100.021%	-0.08%
04/12/19	GR0002197631	05/06/20	625	1,320	1,000	100.011%	-0.02%
11/12/19	GR0004118445	11/12/20	625	1,130	1,000	99.930%	0.07%

Bonds

3. Syndicated, Special Purpose Bonds & Other Issues – Loans (Oct. – Dec. '19)

Record date	ISIN	Tenor	Maturity	Issued Amount (in € mln)	Coupon	Yield
15/10/2019	GR0124035693	10Y	12/03/2029	1,500.0	3.875%,	1.50%
					fixed.	

Disburse ment date	Organization	Tenor	Maturity	Amount in (€mln)	Interest Rate
20/12/2019	European	15Y	20/12/2034	50.0	0.978%, fixed.
	Investment Bank				
20/12/2019	European	16Y	20/12/2035	150.0	1.031%, fixed.
	Investment Bank				

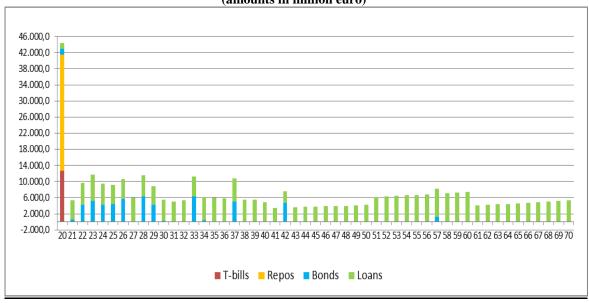
4. Budgetary Central Government Debt by residual maturity (amounts in million euro)

	30/09/2019	%	31/12/2019	%
Total volume	353,850.3	100.0%	356,014.92	100.0%
short-term (up to 1 year)	42,982.3	12.1%	44,329.04	12.4%
medium-term (1to 5 years)	36,382.9	10.3%	36,244.63	10.2%
long-term (more than 5 years)	274,485.1	77.6%	275,441.25	77.4%

Weighted average residual maturity of Budgetary Central Government Debt on 31/12/19*: 20.53 years

^{*}Including extension of EFSF loans agreed on Eurogroup of 22-6-2018.

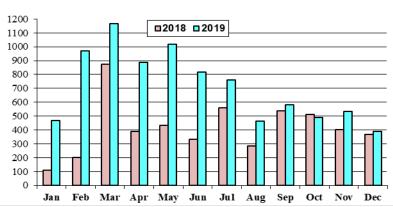
5. Redemption schedule of Budgetary Central Government Debt on 31/12/2019 (amounts in million euro)



Notes:

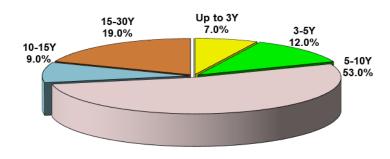
- 1. Buy-backs are scheduled for the smoothening of redemptions.
- 2. Including extension of EFSF loans agreed on Eurogroup of 22-6-2018.

6. Monthly volume of transactions on Greek Government Bonds in the Electronic Secondary Market (HDAT) (Jan. '18 – Dec. '19) (amounts in million euro)



Source: Bank of Greece, HDAT

7. Volume of transactions in HDAT – 4th Quarter 2019 (by residual maturity of Government Bonds)



Note: Public Debt data for each quarter will be announced no later than 50 days after the end of the reference quarter. Source: Bank of Greece, HDAT

Table 2.4: State: Guarantees								
Entities classified in general government								
	Stock of debt guaranteed by government		Amounts of new guarantees provided	Guarantees cash calls	Cash repayments	Fees collected for guarantees (receipts of GG)		
	end-2018	end-December 2019	December 2019	December 2019	December 2019	December 2019		
State Owned Enterprises								
EAS	182,90	152,38	0,00	38,90	0,00	0,00		
EAB	0,00	0,00	0,00	0,00	0,00	0,00		
OSE	1.575,49	1.320,49	0,00	326,52	0,00	0,00		
ATTIKO METRO	1.949,57	1.921,72	50,00	0,00	0,00	16,22		
Subtotal SOEs	3.707,96	3.394,59	50,00	365,42	0,00	16,22		
Extra Budgetary Funds								
NATIONAL LIBRARY	3,97	3,97	0,00	0,00	0,00	0,04		
OSK-KTYP	423,57	377,86	0,00	0,00	0,00	3,08		
CDLF (TP&D)	99,78	98,62	0,00	0,00	0,00	1,44		
ETAD	89,32	73,42	0,00	0,00	0,00	0,69		
MBH	0,00	0,00	0,00	0,00	0,00	0,00		
Subtotal EBFs	616,64	553,87	0,00	0,00	0,00	5,25		
Local Government								
MUNICIPALITY OF ATHENS	57,03	74,39	20,00	0,00	0,00	0,70		
MUNICIPALITY OF THESSALONIKI	5,00	5,00	0,00	0,00	0,00	0,06		
MUNICIPALITY OF HERAKLION	23,20	22,27	0,00	0,00	0,00	0,22		
MUNICIPALITY OF KOZANI	0,00	9,30	9,93	0,00	0,00	0,05		
Subtotal LG	85,23	110,96	29,93	0,00	0,00	1,03		
TOTAL classified	4.409,83	4.059,42	79,93	365,42	0,00	22,50		

Entities not classified in general government								
		Stock of debt guaranteed by government		Amounts of new Guarantees cash guarantees calls provided	Cash repayments	Fees collected for guarantees (receipts of GG)		
	end-2018	end-December 2019	December 2019	December 2019	December 2019	December 2019		
Public Corporations								
ATTIKH ODOS	37,51	13,13	0,00	0,00	0,00	0,22		
EL BENIZELOS	217,43	134,35	0,00	0,00	0,00	0,88		
DEH	1.776,46	1.880,15	315,00	0,00	0,00	23,01		
ADMIE	270,00	270,00	0,00	0,00	0,00	4,05		
DESFA	197,03	174,59	0,00	0,00	0,00	2,31		
DEHAN	0,00	34,00	34,00	0,00	0,00	1,45		
Subtotal Public Corp.	2.498,43	2.506,22	349,00	0,00	0,00	31,92		
Standardized Guarantees								
PRIVATE ENTERPRISES	1.693,38	1.684,15	0,00	10,21	0,00	1,44		
NATURAL DISASTERS	1.725,07	1.722,23	0,00	3,21	0,08	0,00		
Subtotal Stand.Guarantees	3.418,45	3.406,38	0,00	13,42	0,08	1,44		
TOTAL not classified	5.916,88	5.912,60	349,00	13,42	0,08	33,36		
GRAND TOTAL	10.326,71	9.972,02	428,93	378,84	0,08	55,86		

Source: Ministry of Finance - General Accounting Office, DG Treasure and Public Accounting

Hellenic Development Bank Guarantees (ex ETEAN & related funds)							
	Stock of debt g	•	Amounts of new guarantees provided	Guarantees cash calls	Cash repayments	Fees collected for guarantees (receipts of GG)	
	end-2018	end-December 2019	December 2019	December 2019	December 2019	December 2019	
Hellenic Development Bank (ex ETEAN)	63,39	43,70	0,00	0,00			
Enterpreneurship Fund ***	38,97	30,26	0,00	0,00			
TOTAL	102,36	73,96	0,00	0,00			

Source : Hellenic Development Bank

*** The Enterpreunership Fund stock of debt guaranteed by government is revised according to the 2018 ETEAN updated data Note: Amount of ETEAN's guarantees has no impact on public debt but only on deficit, if these guarantees are called.