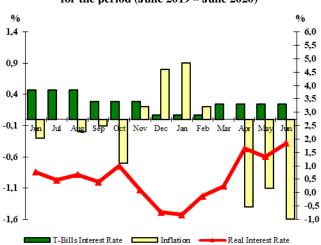
HELLENIC REPUBLIC PUBLIC DEBT BULLETIN







Note:

The monthly real interest rate is defined as the difference between the 12-month T-Bill interest rate (prevailing at the end of the month) and the inflation rate.

The real interest rate is depicted on the right vertical axis, while the inflation rate and the T-bill interest rate on the left vertical axis.

Composition of Budgetary Central Government Debt (amounts in million euro)*							
	31/03/2020	30/06/2020					
Outstanding Budgetary Central Government Debt	361,828.74	362,871.42					
A. Fixed rate ²	95.8%	96.5%					
Floating rate ^{2,3}	4.2%	3.5%					
B. Tradable	19.1%	20.5%					
Non-Tradable	80.9%	79.5%					
C. Euro	98.9%	98.9%					
Non-euro zone currencies	1.1%	1.1%					

A. Budgetary Central Government Debt¹

Cash Deposits of the H.R ⁴ . (million euro)	25,675.2	19,267.3		
Segregated Account (million euro)	179.9	97.3		
SDR Holdings Account (million euro)	11.8 (SDR 9.5)	11.5 (SDR 9.4)		

1. Budgetary Central Government Debt differs from General Government Debt (Maastricht definition) by the

amount of intra-sectoral debt holdings and other ESA adjustments.

Fixed/floating ratio is calculated taking into account: i) interest rate swap transactions, ii) the use of funding instruments by ESM
regarding the loans that have been granted to the Hellenic Republic and iii) the incorporation of the risk metrics of EFSF's liability
portfolio into the Greek debt portfolio.

3. Index-linked bonds are classified as floating rate bonds.

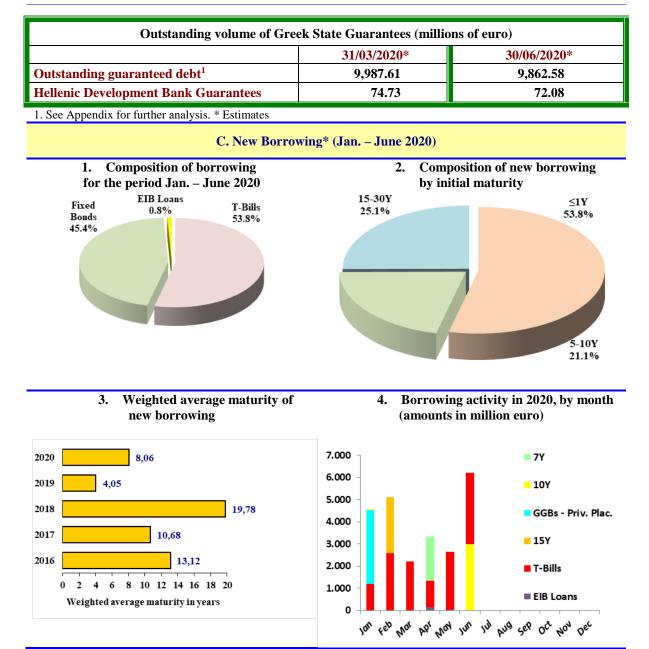
4. Included balance of dedicated cash buffer account, 15,697.3 million euro on 31/03/2020 & 30/06/2020.
* Estimates

PUBLIC DEBT MANAGEMENT AGENCY PUBLIC DEBT DIRECTORATE CONTACT PERSON: D. TSAKONAS – DIRECTOR GEN. TEL. +30 210 37 01 801 - +30 210 37 01 835 -+ 210 37 01 833 - FAX: +30 210 37 01 850 Internet address: <u>http://www.pdma.gr</u>, e-mail address: pdma@pdma.gr Reuters: GR/PDMA01 - Bloomberg: PDMA

B. Budgetary Central Government Debt by major categories**

(ani	ounts in minion euro)	
	31/03/2020	30/06/2020
Bonds and short-term notes	69,091.95	74,538.22
Bonds issued domestically	56,384.49	60,019.54
Bonds issued abroad	1,703.14	1,714.17
Short-term notes	11,004.32	12,804.51
Loans	292,736.79	288,333.20
Bank of Greece	1,909.48	1,441.08
Other domestic loans	206.30	203.85
Special purpose and bilateral loans	7,636.26	7,679.61
Financial Support Mechanism loans ¹	249,029.49	248,829.13
Other external loans	121.56	121.56
Repos	33,833.70	30,057.97
Total	361,828.74	362,871.42

*Since 31/12/2010 Public Debt has been categorized between bonds and loans, long-term and short-term, according to European System Accounts (ESA). ** Estimates



* Diagrams 1, 2 and 3, appear T-bill refinancing amounts.

D. Primary and Secondary Market of Greek Government Securities

1. Issuance Calendar of Greek Government securities

		Auction C	Calendar for	r July & A	ugust 202	<u>20</u>			
	01/07/2020	26-weeks T-Bill (ACT/360)							
	08/07/2020	13-we	eks T-Bill (A	ACT/360)					
	29/07/2020	26-we	eks T-Bill (A	ACT/360)					
	05/08/2020	13-we	eks T-Bill (A	ACT/360)					
		2. A	uction Resu	lts (Apr. –	June '20)				
Auction	ISIN	Maturity	Auction Amount (€mln)	Offered Amount (€mln)	Amount Issued (€mln)	Price	Yield		
T-Bills									
01/04/20	GR0002202688	02/10/20	375	508	600	99.850%	0.30%		
08/04/20	GR0000199050	10/07/20	375	743	600	99.930%	0.29%		
29/04/20	GR0002203694	30/10/20	1,000	1,666	1,600	99.820%	0.36%		
	GR0000200064	07/08/20	625	1,152	1,000	99.930%	0.28%		
06/05/20	GK0000200004	0 0 0 . = 0	·····						
06/05/20 03/06/20	GR000220004 GR0002204700	04/12/20	1,000	2,312	1,600	99.874%	0.25%		

3. Syndicated, Special Purpose Bonds & Other Issues – Loans (Apr. – June '20)

Record date	ISIN	Tenor	Maturity	Issued Amount (in € mln)	Coupon	Yield
22/04/2020	GR0118020685	7Y	22/04/2027	2,000.00	2.00%,	2.013%
					fixed.	
18/06/2020	GR0124036709	10Y	18/06/2030	3,000.00	1.50%,	1.568%
					fixed.	

	Disburse ment date	Organization	Tenor	Maturity	Amount in (€mln)	Interest Rate
	23/04/2020	European	16Y	23/04/2036	150.0	1.194%, fixed.
		Investment Bank				
	29/05/2020	European	15Y	29/05/2035	36.0	0.870%, fixed.
		Investment Bank				
Γ	26/06/2020	European	15Y	26/06/2035	4.8	1.028%, fixed.
		Investment Bank				

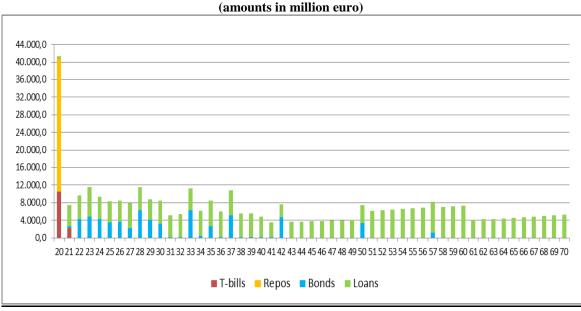
Weighted average funding cost (Bonds, T-bills, EIB)on 30/06/2020: 1.01%

4. Budgetary Central Government Debt by residual maturity (amounts in million euro)

	31/03/2020	%	30/06/2020	%
Total volume	361,828.74	100.0%	362,871.42	100.0%
short-term (up to 1 year)	48,445.79	13.4%	45,868.77	12.6%
medium-term (1to 5 years)	40,713.15	11.2%	39,938.88	11.0%
long-term (more than 5 years)	272,669.80	75.4%	277,063.77	76.4%

Weighted average residual maturity of Budgetary Central Government Debt on 30/06/2020*: 20.17 years

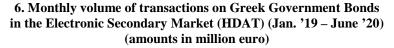
*Including extension of EFSF loans agreed on Eurogroup of 22-6-2018.

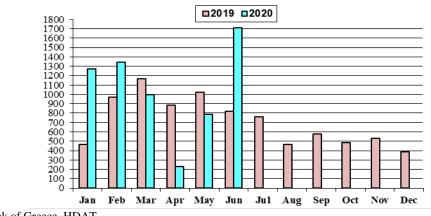


5. Redemption schedule of Budgetary Central Government Debt on 30/06/2020 (amounts in million euro)

Notes:

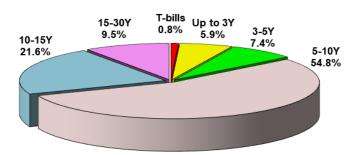
- 1. Buy-backs are scheduled for the smoothening of redemptions.
- 2. Including extension of EFSF loans agreed on Eurogroup of 22-6-2018.





Source: Bank of Greece, HDAT

7. Volume of transactions in HDAT – 2nd Quarter 2020 (by residual maturity of Government Bonds)



<u>Note</u>: Public Debt data for each quarter will be announced no later than 50 days after the end of the reference quarter. Source: Bank of Greece, HDAT

	Entities	s classified in g	eneral governn	nent		
	Stock of debt g	Stock of debt guaranteed by government		Guarantees cash calls	Cash repayments	Fees collected for guarantees (receipts of GG)
	end-2019	end-June 2020	June 2020	June 2020	June 2020	June 2020
State Owned Enterprises						
EAS	152,38	137,12	0,00	18,90	0,00	0,00
EAB	0,00	0,00	0,00	0,00	0,00	0,00
OSE	1.320,49	1.320,49	0,00	40,55	0,00	0,00
ATTIKO METRO	1.921,72	1.880,30	0,00	0,00	0,00	7,94
Subtotal SOEs	3.394,59	3.337,91	0,00	59,45	0,00	7,94
Extra Budgetary Funds						
NATIONAL LIBRARY	3,97	3,97	0,00	0,00	0,00	0,00
OSK-KTYP	377,86	353,81	0,00	0,00	0,00	0,00
CDLF (TP&D)	98,62	98,07	0,00	0,00	0,00	0,87
ETAD	73,42	65,83	0,00	0,00	0,00	0,25
МВН	0,00	0,00	0,00	0,00	0,00	0,00
Subtotal EBFs	553,87	521,68	0,00	0,00	0,00	1,12
Local Government						
MUNICIPALITY OF ATHENS	74,39	74,39	0,00	0,00	0,00	0,37
MUNICIPALITY OF THESSALONIKI	5,00	5,00	0,00	0,00	0,00	0,03
MUNICIPALITY OF HERAKLION	22,27	21,68	0,00	0,00	0,00	0,11
MUNICIPALITY OF KOZANI	9,30	9,30	0,00	0,00	0,00	0,00
Subtotal LG	110,96	110,37	0,00	0,00	0,00	0,51
TOTAL classified	4.059,42	3.969,96	0,00	59,45	0,00	9,57

Entities not classified in general government									
	Stock of debt guaranteed by government		Amounts of new guarantees provided	Guarantees cash calls	Cash repayments	Fees collected for guarantees (receipts of GG)			
	end-2019	end-June 2020	June 2020	June 2020	June 2020	June 2020			
Public Corporations									
ATTIKH ODOS	13,13	0,00	0,00	0,00	0,00	0,06			
EL BENIZELOS	134,35	134,35	0,00	0,00	0,00	0,34			
DEH	1.880,15	1.884,93	100,00	0,00	0,00	12,00			
ADMIE	270,00	370,00	100,00	0,00	0,00	2,02			
DESFA	174,59	164,82	0,00	0,00	0,00	1,01			
DEHAN	34,00	85,00	51,00	0,00	0,00	0,00			
Subtotal Public Corp.	2.506,22	2.639,10	251,00	0,00	0,00	15,43			
Standardized Guarantees									
PRIVATE ENTERPRISES	1.555,68	1.552,08	0,00	3,69	0,00	0,54			
NATURAL DISASTERS	1.702,16	1.701,44	0,00	0,86	0,02	0,00			
Subtotal Stand.Guarantees	3.257,84	3.253,52	0,00	4,55	0,02	0,54			
TOTAL not classified	5.764,06	5.892,62	251,00	4,55	0,02	15,97			
GRAND TOTAL	9.823,48	9.862,58	251,00	64,00	0,02	25,54			

Source: Ministry of Finance - General Accounting Office, DG Treasure and Public Accounting

Hellenic Development Bank Guarantees (ex ETEAN & related funds)									
	Stock of debt g govern		Amounts of new guarantees provided	Guarantees cash calls	Cash repayments	Fees collected for guarantees (receipts of GG)			
	end-2019	end-June 2020	June 2020	June 2020	June 2020	June 2020			
Hellenic Development Bank (ex ETEAN)	43,70	44,70	0,00	0,00					
Enterpreneurship Fund ***	30,26	27,38	0,00	0,00					
TOTAL	73,96	72,08	0,00	0,00					

Source : Hellenic Development Bank *** The Enterpreunership Fund stock of debt guaranteed by government is revised according to the 2018 ETEAN updated data Note: Amount of ETEAN's guarantees has no impact on public debt but only on deficit, if these guarantees are called.